CONTRACT AUDIT

OKLAHOMA HORSE RACING COMMISSION AUDIT REPORT OF GAMING OPERATIONS WILL ROGERS DOWNS AND REMINGTON PARK

April 2014





OKLAHOMA HORSE RACING COMMISSION AUDIT REPORT OF GAMING OPERATIONS WILL ROGERS DOWNS AND REMINGTON PARK APRIL 2014

This publication, issued by the Oklahoma State Auditor and Inspector's Office as authorized by 74 O.S. § 212, has not been printed, but is available on the agency's website (www.sai.ok.gov) and in the Oklahoma Department of Libraries Publications Clearinghouse Digital Collection, pursuant to 74 O.S. § 3105.B.

Oklahoma State Auditor & Inspector

2300 N. Lincoln Blvd. • State Capitol, Room 100 • Oklahoma City, OK 73105 • Phone: 405.521.3495 • Fax: 405.521.3426

May 19, 2014

TO THE MEMBERS OF THE OKLAHOMA HORSE RACING COMMISSION

Transmitted herewith is the Audit Report of Gaming Operations for Will Rogers Downs and Remington Park for the month of April 2014. The report is the result of our monitoring and data accumulation in accordance with the State Auditor and Inspector's contract with the Oklahoma Horse Racing Commission (OHRC) and Title 3A of the Oklahoma Statutes for Gaming.

The goal of the State Auditor and Inspector is to promote accountability and fiscal integrity in state and local government. Maintaining our independence as we provide this service to the taxpayers of Oklahoma is of utmost importance.

We wish to take this opportunity to express our appreciation for the assistance and cooperation extended to our Office during our engagement.

Sincerely,

GARY A. JONES, CPA, CFE

Song after

OKLAHOMA STATE AUDITOR & INSPECTOR

TABLE OF CONTENTS

	PAGE
STATE AUDITOR AND INSPECTOR LETTER	4
TOTAL GAMING REVENUE	5
COMPARISON OF PRIOR MONTH AND PRIOR YEAR MONTH	6
YEAR TO DATE GAMING TOTALS	7
WILL ROGERS DOWNS REVENUE	8
REMINGTON PARK REVENUE	9
PRIOR TWELVE MONTH GRAPH	10

Oklahoma State Auditor & Inspector

2300 N. Lincoln Blvd. • State Capitol, Room 100 • Oklahoma City, OK 73105 • Phone: 405.521.3495 • Fax: 405.521.3426

TO THE MEMBERS OF THE OKLAHOMA HORSE RACING COMMISSION

We performed an audit in accordance with the OHRC Gaming Contract and Title 3A of the Oklahoma Statutes for Gaming. The information presented in this report is derived from gaming data obtained from the gaming vendors and licensees located at Will Rogers Downs and Remington Park for the month of April 2014.

Because our procedures do not constitute an audit conducted in accordance with generally accepted auditing standards, we do not express such an opinion on the information. This report relates only to this information and does not extend to any financial statements of the racetracks or racinos.

In planning and performing these procedures, we considered the internal control structure of the gaming departments; however, our procedures were substantially less in scope than the procedures we would have applied if we had been engaged to express an opinion on the internal controls. Accordingly, we do not express an opinion on their internal control structure.

Sincerely,

GARY A. JONES, CPA, CFE

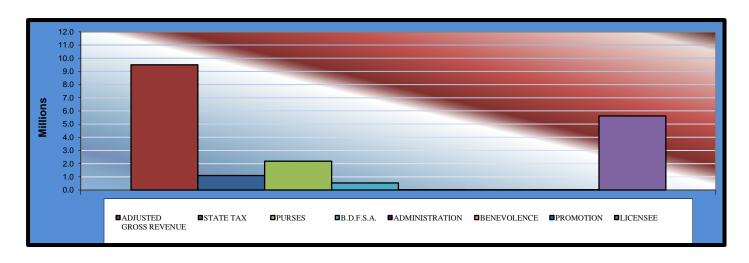
Sony aft

OKLAHOMA STATE AUDITOR & INSPECTOR

May 19, 2014

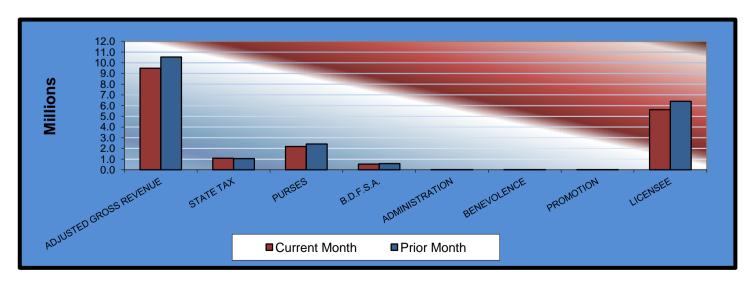
Gaming at Oklahoma Horse Racing Tracks Will Rogers Downs and Remington Park Total Gaming Revenue April 2014

	<u>TOTAL</u>	WILL ROGERS DOWNS	REMINGTON <u>PARK</u>	
Gaming Days This Month	60	30	30	
Adjusted Gross Revenue	\$9,498,122.90	<u>\$1,331,257.18</u>	\$8,166,865.72	
State Tax				
Higher Education Trust Fund	131,110.49	15,975.09	115,135.40	
Education Reform	961,476.90	117,150.63	844,326.27	
Purse Fund				
Purses				
Thoroughbred	1,094,172.36	144,774.22	949,398.14	
Quarterhorse	964,951.08	132,543.29	832,407.79	
Paint & Appaloosa	123,142.18	14,727.04	108,415.14	
Breeding Development Fund				
Special Account				
Thoroughbred	262,478.72	17,472.75	245,005.97	
Quarterhorse	256,034.89	13,478.98	242,555.91	
Paint & Appaloosa	12,522.93	1,497.66	11,025.27	
<u>Administration</u>				
Thoroughbred	13,914.37	1,664.07	12,250.30	
Quarterhorse	12,522.93	1,497.66	11,025.27	
Paint & Appaloosa	1,391.44	166.41	1,225.03	
<u>Benevolence</u>				
Thoroughbred	6,957.19	832.04	6,125.15	
Quarterhorse	6,261.46	748.83	5,512.63	
Paint & Appaloosa	695.71	83.20	612.51	
<u>Promotions</u>				
Thoroughbred	13,914.37	1,664.07	12,250.30	
Quarterhorse	12,522.93	1,497.66	11,025.27	
Paint & Appaloosa	1,391.44	166.41	1,225.03	
Licensee	\$5,622,661.51	\$865,317.17	\$4,757,344.34	



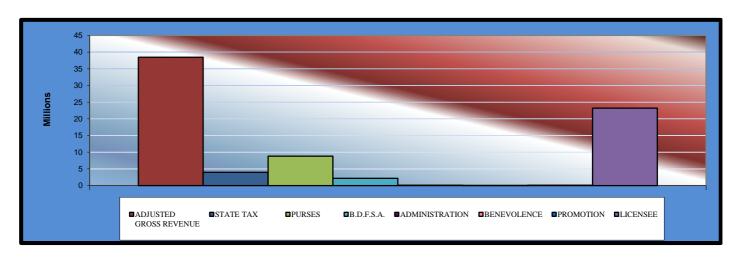
Gaming at Oklahoma Horse Racing Tracks Will Rogers and Remington Park Comparison of Prior Month and Prior Year Month April 2014

	<u>TOTAL</u>	PRIOR MONTH	% CHANGE	PRIOR YEAR	% CHANGE
Gaming Days	60	62	-3.23%	60 60	0.00%
Adjusted Gross Revenue	\$9,498,122.90	\$10,543,887.36	-9.92%	\$9,717,944.65	-2.26%
State Tax					
Higher Education Trust Fund	131,110.49	126,526.65	3.62%	129,782.04	1.02%
Education Reform	961,476.90	927,862.09	3.62%	951,734.93	1.02%
Purse Fund					
<u>Purses</u>					
Thoroughbred	1,094,172.36	1,214,038.71	-9.87%	1,141,536.09	-4.15%
Quarterhorse	964,951.08	1,071,003.92	-9.90%	986,602.52	-2.19%
Paint & Appaloosa	123,142.18	136,522.08	-9.80%	125,354.28	-1.76%
Breeding Development Fund					
Special Account					
Thoroughbred	262,478.72	290,018.18	-9.50%	239,485.73	9.60%
Quarterhorse	256,034.89	282,647.26	-9.42%	256,317.11	-0.11%
Paint & Appaloosa	12,522.93	13,883.60	-9.80%	12,747.90	-1.76%
<u>Administration</u>					
Thoroughbred	13,914.37	15,426.22	-9.80%	14,164.32	-1.76%
Quarterhorse	12,522.93	13,883.60	-9.80%	12,747.90	-1.76%
Paint & Appaloosa	1,391.44	1,542.62	-9.80%	1,416.44	-1.76%
<u>Benevolence</u>					
Thoroughbred	6,957.19	7,713.13	-9.80%	7,082.16	-1.76%
Quarterhorse	6,261.46	6,941.81	-9.80%	6,373.95	-1.76%
Paint & Appaloosa	695.71	771.31	-9.80%	708.22	-1.77%
<u>Promotions</u>					
Thoroughbred	13,914.37	15,426.22	-9.80%	14,164.32	-1.76%
Quarterhorse	12,522.93	13,883.60	-9.80%	12,747.90	-1.76%
Paint & Appaloosa	1,391.44	1,542.62	-9.80%	1,416.44	-1.76%
Licensee	\$5,622,661.51	\$6,404,253.74	-12.20%	\$5,803,562.40	-3.12%



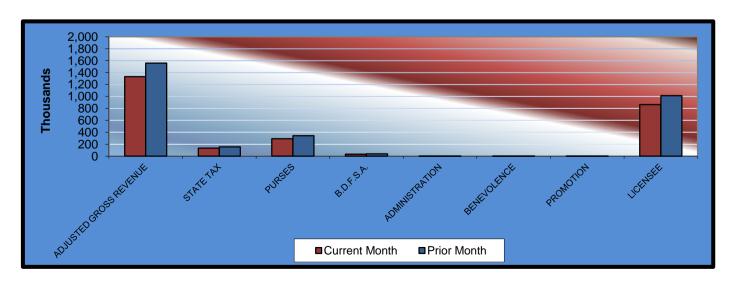
Gaming at Oklahoma Horse Racing Tracks Will Rogers Downs and Remington Park Year to Date Gaming Totals April 2014

Gaming Days This Year	<u>TOTAL</u> 240	WILL ROGERS DOWNS 120	REMINGTON PARK 120
Adjusted Gross Revenue	<u>\$38,463,731.10</u>	<u>\$5,608,229.23</u>	\$32,855,501.87
State Tax			
Higher Education Trust Fund	478,697.79	67,298.76	411,399.03
Education Reform	3,510,450.42	493,524.17	3,016,926.25
Purse Fund			
Purses			
Thoroughbred	4,429,347.02	609,894.93	3,819,452.09
Quarterhorse	3,907,166.34	558,369.31	3,348,797.03
Paint & Appaloosa	498,197.83	62,041.05	436,156.78
Breeding Development Fund	,	- ,	,
Special Account			
Thoroughbred	1,059,273.07	73,608.01	985,665.06
Quarterhorse	1,032,591.72	56,783.32	975,808.40
Paint & Appaloosa	50,664.18	6,309.25	44,354.93
<u>Administration</u>			
Thoroughbred	56,293.54	7,010.29	49,283.25
Quarterhorse	50,664.18	6,309.25	44,354.93
Paint & Appaloosa	5,629.34	701.02	4,928.32
Benevolence	00.440.04	0.505.40	04.044.00
Thoroughbred	28,146.81	3,505.18	24,641.63
Quarterhorse	25,332.10	3,154.62	22,177.48
Paint & Appaloosa	2,814.67	350.51	2,464.16
Promotions Thoroughbred	56,293.54	7,010.29	49,283.25
Quarterhorse	50,664.18	6,309.25	44,354.93
Paint & Appaloosa	5,629.34	701.02	4,928.32
. ant a repairoud	0,020.04	701.02	7,020.02
Licensee	\$23,215,875.03	\$3,645,349.00	\$19,570,526.03



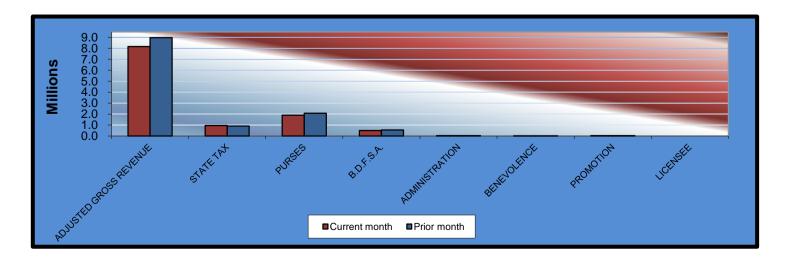
Gaming at Oklahoma Horse Racing Tracks Will Rogers Downs and Remington Park Will Rogers Downs Revenue April 2014

Will Rogers Downs	CURRENT MONTH	PRIOR MONTH	% CHANGE	April 2013	% CHANGE
Gaming Days	30	31	-3.23%	30	0.00%
Adjusted Gross Revenue	\$1,331,257.18	\$1,558,426.44	-14.58%	\$1,650,362.43	-19.34%
State Tax					
Higher Education Trust Fund	15,975.09	18,701.12	-14.58%	19,804.35	-19.34%
Education Reform	117,150.63	137,141.53	-14.58%	145,231.89	-19.34%
Purse Fund Purses					
Thoroughbred	144,774.22	169,478.88	-14.58%	179,476.91	-19.34%
Quarterhorse	132,543.29	155,160.82	-14.58%	164,314.20	-19.34%
Paint & Appaloosa	14,727.04	17,240.09	-14.58%	18,257.13	-19.34%
Breeding Development Fund	14,727.04	17,240.03	14.5070	10,237.13	13.5470
Special Account					
Thoroughbred	17,472.75	20,454.35	-14.58%	21,661.01	-19.34%
Quarterhorse	13,478.98	15,779.07	-14.58%	16,709.92	-19.34%
Paint & Appaloosa	1,497.66	1,753.23	-14.58%	1,856.66	-19.34%
Administration	1,107.00	1,700.20	11.0070	1,000.00	10.0170
Thoroughbred	1,664.07	1,948.03	-14.58%	2,062.95	-19.34%
Quarterhorse	1,497.66	1,753.23	-14.58%	1,856.66	-19.34%
Paint & Appaloosa	166.41	194.80	-14.57%	206.30	-19.34%
Benevolence					
Thoroughbred	832.04	974.03	-14.58%	1,031.48	-19.34%
Quarterhorse	748.83	876.61	-14.58%	928.33	-19.34%
Paint & Appaloosa	83.20	97.40	-14.58%	103.15	-19.34%
Promotions					
Thoroughbred	1,664.07	1,948.03	-14.58%	2,062.95	-19.34%
Quarterhorse	1,497.66	1,753.23	-14.58%	1,856.66	-19.34%
Paint & Appaloosa	166.41	194.80	-14.57%	206.30	-19.34%
Licensee	\$865,317.17	\$1,012,977.19	-14.58%	\$1,072,735.58	-19.34%

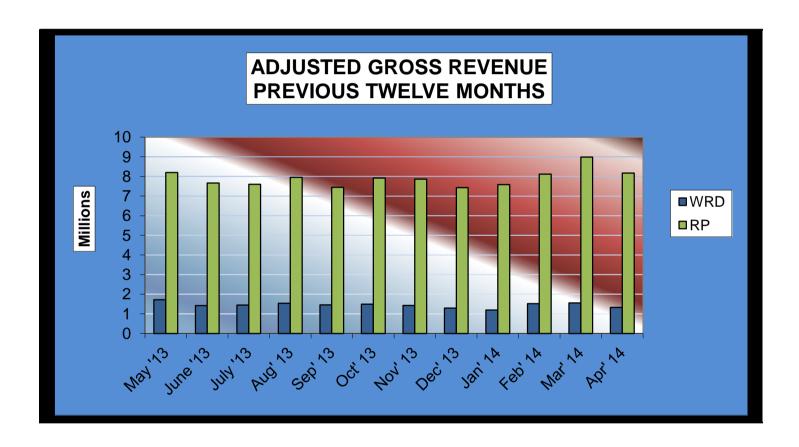


Gaming at Oklahoma Horse Racing Tracks Will Rogers Downs and Remington Park Remington Park Revenue April 2014

Remington Park	CURRENT	PRIOR	%	April	% OUANOE
Gaming Days	<u>MONTH</u> 30	<u>MONTH</u> 31	<u>CHANGE</u> -3.23%	2013 30	CHANGE 0.00%
		.	0.2070		0.0070
Adjusted Gross Revenue	\$8,166,865.72	\$8,985,460.92	-9.11%	\$8,067,582.22	1.23%
State Tax					
Higher Education Trust Fund	115,135.40	107,825.53	6.78%	109,977.69	4.69%
Education Reform	844,326.27	790,720.56	6.78%	806,503.04	4.69%
	,	,		,	
Purse Fund					
<u>Purses</u>					
Thoroughbred	949,398.14	1,044,559.83	-9.11%	962,059.18	-1.32%
Quarterhorse	832,407.79	915,843.10	-9.11%	822,288.32	1.23%
Paint & Appaloosa	108,415.14	119,281.99	-9.11%	107,097.15	1.23%
Breeding Development Fund					
Special Account					
Thoroughbred	245,005.97	269,563.83	-9.11%	217,824.72	12.48%
Quarterhorse	242,555.91	266,868.19	-9.11%	239,607.19	1.23%
Paint & Appaloosa	11,025.27	12,130.37	-9.11%	10,891.24	1.23%
<u>Administration</u>					
Thoroughbred	12,250.30	13,478.19	-9.11%	12,101.37	1.23%
Quarterhorse	11,025.27	12,130.37	-9.11%	10,891.24	1.23%
Paint & Appaloosa	1,225.03	1,347.82	-9.11%	1,210.14	1.23%
Benevolence					
Thoroughbred	6,125.15	6,739.10	-9.11%	6,050.68	1.23%
Quarterhorse	5,512.63	6,065.20	-9.11%	5,445.62	1.23%
Paint & Appaloosa	612.51	673.91	-9.11%	605.07	1.23%
Promotions					
Thoroughbred	12,250.30	13,478.19	-9.11%	12,101.37	1.23%
Quarterhorse	11,025.27	12,130.37	-9.11%	10,891.24	1.23%
Paint & Appaloosa	1,225.03	1,347.82	-9.11%	1,210.14	1.23%
Licensee	\$4,757,344.34	\$5,391,276.55	-11.76%	\$4,730,826.82	0.56%



Gaming at Oklahoma Horse Racing Tracks Will Rogers and Remington Park Prior Twelve Month Graph April 2014





OFFICE OF THE STATE AUDITOR & INSPECTOR 2300 N. LINCOLN BOULEVARD, ROOM 100 OKLAHOMA CITY, OK 73105-4896

WWW.SAI.OK.GOV